



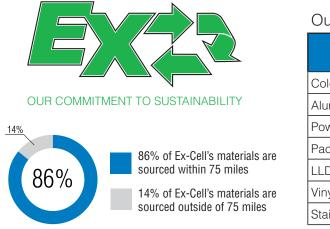
Outstanding Service. Better Ideas. Quality Solutions.

2019 FEATURED PRODUCTS



Dick Jones Sales 800-441-9955 email: dickjones@dickjonessales.com

WASTE | RECYCLING | HOSPITALITY | FACILITY MAINTENANCE | CUSTOM INNOVATIONS



Our Products Contain:

Material	% Recycled Content	% Post Life Recyclability	Locally Sourced
Cold Rolled Steel	30%	100%	Yes
Aluminum	70%	100%	Yes
Powder Paint	0%	0%	Yes
Packaging	80%	100%	Yes
LLDPE Plastic Liner	100%	100%	No
Vinyl Label	0%	0%	Yes
Stainless Steel	90%	100%	Yes

DID YOU KNOW THAT PURCHASING EX-CELL RECEPTACLES CONTRIBUTES TO CLOSED-LOOP RECYCLING?

Ex-Cell Kaiser receptacles, constructed of all metal, are 100% recyclable after their service life and, by being recycled an unlimited number of times, will never contribute to landfill waste.

This is something to be mindful of when considering the environmental impact of new receptacles.



ALL RECEPTACLES MANUFACTURED BY EX-CELL KAISER CONTRIBUTE TO CLOSED-LOOP RECYCLING!



Metals can be recycled an infinite number of times, therefore <u>never</u> contribute to landfill waste.



Plastic can only be recycled once or twice before being cycled down due to degradation of material.

A "one-and-done" type of material that goes into landfills at the end of its service life.

Sources:

https://earth911.com/business-policy/how-many-times-recycled/

https://www.mwatoday.com/news/recycling/how-many-times-can-you-recycle-that.aspx

https://lbre.stanford.edu/pssistanford-recycling/frequently-asked-questions/frequently-asked-questions-benefits-recycling

Dick Jones Sales 800-441-9955 email: dickjones@dickjonessales.com

Made in the USA



RC-IND2 HMG/SS

RC-IND2 PBG/SS

The concept behind the design of the Coliseum was a desire to combine industrial elements (exposed fasteners, etc.) with a sleek, modern design. The finished product is a truly striking design that will compliment any décor.

Functional 68 gal. capacity (two 34 gal. liners) makes the unit ideal for high traffic areas. Two 12" color coded square openings on a hinged lid with soft close shocks and ghosted universal TRASH and RECYCLING graphics make waste stream identification simple.

Root Item Number	Description	Finishes
RC-IND2 xxx/SS	Indoor Receptacle	HMG PBG
Dimensions: 47" L x 25.5" W x 32.75" H 200 lbs 68 gal.		





Echelon Collection



ECH3-2R SS/BL

ECHX2-1E SS/BL

The largest capacity Echelon units feature 75 & 70 gal. capacity, 3 or 2 stream units. Locking front doors offer quick access to leak-proof, rigid plastic liners for easy serviceability.

Indoor Echelon

ECH2-1E SS/BL Indoor receptacle w/ trash & co-mingle openi	
	ngs
ECH2-2TR SS/BL Indoor receptacle w/ 2 trash openings	
ECH3-2R SS/BL Indoor receptacle w/ (2) co-mingle & trash ope	ening
ECH3-2TR SS/BL Indoor receptacle w/ (2) trash & co-mingle ope	ening

Dimensions: 45" L x 18.5" W x 40.75" H 165 lbs ECH2 - 70 gal. | ECH3 - 75 gal.



Outdoor Echelon

Item Number	Description		
ECHX2-1E SS/BL	Outdoor receptacle w/ trash & co-mingle openings		
ECHX2-2TR SS/BL	Outdoor receptacle w/ 2 trash openings		
ECHX3-2R SS/BL Outdoor receptacle w/ (2) co-mingle & trash opening			
ECHX3-2TR SS/BL Outdoor receptacle w/ (2) trash & co-mingle opening			
Dimensions: 47.5" L x 22" W x 53" H 215 lbs (With Canopy) ECHX2 - 70 gal. ECHX3 - 75 gal.			



Satin stainless steel bodies with black anodized aluminum trim and high end aluminum graphics create a clean, contemporary collection in varying shapes and capacities.



Kaleidoscope Collection



FULLY CUSTOMIZABLE

Like a real Kaleidoscope, the extensive and diverse collection of options in these recyclers offer consumers the ability to establish their Recycling Centers in a variety of colors and patterns to meet their needs. Over 30 label decals available.

RC-KDHR-P RYX, RC-KDSQ C EGX

The Kaleidoscope Collection features fingerprint proof textured bodies and easy-to-read, pre-applied white decals on 2 sides. The lids are removable for easy serviceability and come in a variety of waste stream openings.




Dick Jones Sales 800-441-9955 email: dickjones@dickjonessales.com

8



RC-KD25-ARC-C BLX

RC-KD25-ARC-CMPST EGX, RC-KD36-R RBX, RC-KD17-T BLX



Kaleidoscope XL Collection

Root	Item Number	Standard Decal/Lid Options	Finishes	
	RC-KD17			
RC-KD36		C (Cans/Bottles with co-mingle lid) P (Paper with co-mingle lid) PL (Plastic with co-mingle lid) R (Recyclables with co-mingle lid)	BLX EGX RBX	
NEW	RC-KD25-ARC	T (Trash with square opening lid)	RYX	
Dimensions: 9.5" L x 18.25" W x 35.5" H 38 lbs 17 gal. Dimensions: 18.25" L x 18.25" W x 35.5" H 48 lbs 36 gal. Dimensions: 19" L x 18.25" W x 35.5" H 48 lbs 25 gal.				

Kaleidoscope Collection



RC-KDHR-C BT-WHT, RC-KDSQ-T BT-WHT



Celebrating the 10th Anniversary of the Kaleidoscope Collection

Striking yet simple, perfectly designed with exceptional craftsmanship

R.S.V.P Black Tie Kaleidoscope Receptacles For those facilities where only the best will do

		Kaleid	oscope Collectio	n
		Root Item Number	Standard Decal/Lid Options	Finishes
STIC	₽A PEH	RC-KDSQ	C (Cans/Bottles with co-mingle lid) P (Paper with co-mingle lid) PL (Plastic with co-mingle lid)	HMG
opta	opt 45	RC-KDHR	R (Recyclables with co-mingle lid) T (Trash with square or half round lid)	PBG WHT
		15.75" W x 30" H 38 lbs 24 gal. 7.875" W x 30" H 23 lbs 8 gal.		
		- 3 ®%		

RC-KDSQ-PL BT-HMG

RC-KDHR-P BT-PBG



RC-KD25-ARC-R BT-HMG

RC-KD36-T-BT PBG, RC-KD17-P-BT HMG, RC-KD36-R-BT WHT



Metro Collection



RC-MTR-2 SS

RC-MTR-2 HCPR / RC-MTR-3 HCPR / RC-MTR-1 HCPR

One of our best sellers, the Metro Collection features an 18 gal. square liner per waste stream. The Metro comes in single, double or triple stream units. Standard colors include a Hammered Copper body with a Sunburst Gold trim or Stainless Steel body with Black Texture trim (custom colors are available).

Each Metro includes a set of interchangeable steel tops, and vinyl graphics kit with applicator as show below. RC-MTR-CASTERS sold separately.

IS/BOTTLES		Metro Collection		
		Root Item Number	Description	Finishes
		RC-MTR-1		
		RC-MTR-2	Indoor Receptacle	HCPR SS
		RC-MTR-3		
		Dimensions: 14" L x 14" W x Dimensions: 28" L x 14" W x Dimensions: 42" L x 14" W x	: 31" H 70 lbs 36 gal.	
			b.ol	



RC-MTR-34 COMBO HCPR / RC-MTR-34 TR / RC-MTR-34 A/T HCPR / RC-MTR-34 R

Metro Companion XL Collection

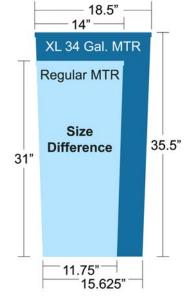
Root Item Number	Description		
RC-MTR-34	A/T HCPR (Ash cup & Trash opening lid) COMBO HCPR (Co-mingle & Trash opening lid) R (Co-mingle opening lid) TR (8" square opening lid)		
Dimensions: 18.5" L x 18.5" W x 35.5" H 64 lbs 34 gal.			



The Metro Companion XL features a 34 gal. capacity square liner (COMBO HCPR has 2 – 17 gal. liners). The lid options for the XL are; Trash and Recycle, Recycle only, Trash only or Ash/Trash.



RC-MTR-34 A/T HCPR



Celebrity Collection





RC-2234F SS



Celebrating over 85 years of manufacturing in Chicago, you can count on us to deliver quality solutions at competitive prices.

The Celebrity Collection features a brushed stainless steel body with a large capacity round liner. The RC-2234F SS features a fingerprint proof Recycle Blue funnel lid with 12" opening.





RC-2234F SS DECALS

Venue Collection



VCT-33 PERF SS / VCR-33 PERF SS

Ex-Cell's Venue Collection of perforated stainless steel receptacles include round 33 gal. capacity TRASH and RECYCLE units with laser graphics instead of decals, lids with 8" openings that have color coordinated liners and wrap-around rubber gaskets on the base.

The perforated stainless steel VC-2234 units are among the largest capacity half round units on the market at 20 gal. capacity. The hinged lids are available in black or platinum textured finishes. Units also include rigid plastic liners.

Root Item Number		Description	Finishes
	VCR-33 PERF SS		RBLX
VCT-33 PERF SS		Indoor Receptacle	BLX
NEW	VC2234 HR SS		BLX PLTNM

Dimensions: 18.25" dia 32" H 41 lbs 33 gal. Dimensions: 11.25" L x 22.25" W x 35" H 37 lbs 20 gal.





VC2234 HR SS/PLTNM

Sanitizing Wipe Receptacles



SW-DSP-01 SS (wipes not included)

This stainless steel unit compliments any environment with an elegant design and easy dispensing of sanitary wipes. Accommodates most bagged center pull rolls of wipes up to 9.5" in diameter.

A flat top lid with a 2" diameter opening lifts off easily to refill or replace wipes. The unit also integrates a 5" diameter trash opening on side of unit for sanitary wipes and disposable use.

Root Item Number	Description	
SW-DSP-01 SS	ladaan Daasataala	
SW-1528 TWL SS BLK	- Indoor Receptacle	
Dimensions: 10" dia x 28" H 11 lbs 3 gal. Dimensions: 15" dia x 28" H 30 lbs 18 gal.		



SW-1528 TWL SS BLK (towels not included)

SW-DSP-01 SS

Premier Series



WR-33F

WR-2234F SS INGX

The Premier Series is a 33 gal. capacity unit with a round liner. This popular unit is available in six standard colors and has a brushed stainless steel funnel top with 8" diameter waste opening. Heavy duty feet protect unit and floor surfaces.

The Premier XL is a similar, yet larger version of the Premier Series. The XL series features a 45 gal. capacity round liner. The body is brushed stainless steel and the top is a fingerprint proof textured finish funnel with 12" waste opening. Feet protect unit and floor surfaces.

Root Item Number	Description	Finishes	Root Item Number	Description	Lid Finishes
WR-33F	Indoor Receptacle	BLX BRX BURX HGX INGX S/S	WR-2234F SS	Indoor Receptacle	BLX BRX BURX HGX INGX
Dimensions: 18.25" dia x	32" H 56 lbs 33 gal.	,	Dimensions: 22" dia x 35"	H 64 lbs 45 gal.	
·					

International Collection





INT 1531 D-6 CCL DB



INT 1528 T-8 SBG DB



INT 1531 D-6 SS HGX



INT 1528 T-8 SS BURX



INT1528 F SS/BLX

INT 1528 F SS/BLX

The International Collection is a series of 18 gal. capacity color coordinated receptacles available in powder coated steel or stainless/powered coated versions to complete and compliment any public space. All units feature a decorative double beaded base with wrap around vinyl trim on base to protect both the units and floor surfaces.

Root Item Number	Description	Lid Finishes
INT1528 T-8 SS	Indoor Receptacle with flat top and stainless steel body	BLX BRX BURX
INT1531 D-6 SS	D-6 SS Indoor Receptacle with dome top	
INT 1528 F SS/BLX	Indoor Receptacle with funnel top	BLX

Dimensions: 15" dia x 28" H 30 lbs 18 gal. Dimensions: 15" dia x 31" H 26 lbs 18 gal. Dimensions: 15" dia x 28" H 30 lbs 18 gal.



Root Item Number	Description	Finishes	
INT1528 T-8 xxx DB	Indoor Receptacles with matching body and flat top finish	BLK CCL	
INT1531 D-6 xxx DB	Indoor Receptacles with matching body and dome top finish	HGR ING SBG	
Dimensions: 15" dia x 31" H 30 lbs 18 gal.			



RC-1528-3 SS, RC-SMILEY LID BLS (Top), RC-SMILEY LID BLS NY (Bottom)

Smiley Collection

Root Item Number	Description	Finishes
RC-1528-3	Indoor 3 Stream Recycling Receptacle	SS
Dimensions: 15" dia 28" H 30 lbs (Stainless Steel unit 33 lbs) 14 gal.		

3

The Smiley is a 14 gal. total capacity unit. This model combines 3 waste streams into a single unit. Lid features silk screened graphics on openings.

The RC-1528-3 SS NY combines all of the features and quality of the traditional SMILEY with color coordinated lid graphics that satisfy NYC Commercial Recycling Laws implemented in 2016.



RC-1531 D-6 SS

Stainless Steel Recycler

Root Item Number	Description	Lid Finishes
RC-1531 D-6 SS	Indoor Receptacle with Dome Top	BLX BRX BURX HGX INGX

Dimensions: 15" dia x 31" H 27 lbs 18 gal.



The Stainless Steel Recycler contains an 18 gal. capacity round liner. The body is brushed stainless steel with a fingerprint proof textured café style lid with a 6" opening. A black decal kit is included for Paper, Cans, Plastic and Glass.

Clean Grid EXL



U.S. Pat. No. D803.504

RGU-2036 T BLK, RGU-2036 C RBL



The Clean Grid EXL series is a fully collapsible 60 gal. square receptacle that folds for easy storage and UPS shipping. Choose from Trash or Recycling with coordinated openings, graphics and colors. The units include no slip gaskets to hold trash bags in place with a hinged lid.

Ideal for security conscious facilities such as: airports, train stations, sports facilities, government & office complexes and convention centers. The portability and easy storage of these units makes them an ideal solution for temporary locations or seasonal events where crowds gather.

Description
Cans/Bottles with 5" circle opening lid
Trash with 10" square opening lid

Dimensions: 21" L x 22" W x 37" H 21 lbs 60 gal.





RGU-2036 C RBL (Collapsed)

Ellipse Collection



RGU-3645 BLK/HMGX



At a total capacity of 90 gal. (two 45 gal. liners), the Ellipse Collection is a two stream station ideal for high volume/ high traffic applications. Locking front doors make serviceability easy and prevent unauthorized access while crisp white text and icons on the doors make it easy to identify the waste stream from a distance.

Durable aluminum canopy helps reduce rain and the elements while the top features two openings sized to match waste stream: 8" for Recyclables and 12" for Trash. Additional silk screened aluminum plates denoting TRASH and RECYCLABLES are included for lid application if desired.

Root Item Number	Description	Body & Trim Finishes
RGU-3645	Outdoor Receptacle with Canopy	BLK/HMGX MAL/BRZX SAND/BRZX

Dimensions: 48.5" L x 27.5" W x 52" H 200 lbs (With Canopy) Two 45 gal.



Dick Jones Sales 800-441-9955 email: dickjones@dickjonessales.com



RGU-3645 SAND/BRZX (Door Open)

Streetscape Collection



SCD-2633 BLK

RC-SC2633 RBL

The Streetscape Collection are some of our most popular outdoor receptacles. The classic, elegant and timeless design fits into every application.

The Classic features a flared design and a 37 gal. capacity liner.

SCTP-40 features a 45 gal. capacity liner and a self-locking front door for easy liner removal.

SCTP-40 ND also features a 45 gal. capacity liner, with no door.





SCTP-40 HGR

Description	Finishes
Outdoor Receptacle w/ Door	

Root Item Number	Description	Finishes
SC-2633	Outdoor Trash Receptacle	BLK COF HGR
RC-SC2633	Outdoor Recycling Receptacle	RBL
SCD-2633	Outdoor Receptacle w/ Canopy	BLK COF HGR
RC-SCD2633	Outdoor Recycling Receptacle w/ Canopy	RBL
Dimensions: 26" dia x 33" H 37 gal		

Dimensions: 26" dia x 33" H 37 gal. Dimensions: 26" dia x 33" H 37 gal.

Dimensions: 26" dia x 42" H 37 gal.

Dimensions: 26" dia x 42" H 37 gal.



Root Item Number	Description	Finishes
SCTP-40	Outdoor Receptacle w/ Door	
SCTP-40 D	Outdoor Receptacle w/ Door & Canopy	BLK
SCTP-40 ND	Outdoor Receptacle	COF HGR
SCTP-40 D ND	Outdoor Receptacle with Canopy	
Dimensions: SCTP-40 23" dia x 36" H 45 gal.		

Dimensions: SCTP-40 D 26" dia x 54.5" 45 H gal. Dimensions: SCTP-40 ND 23" dia x 36" H 45 gal. Dimensions: SCTP-40 D ND 23" dia x 54.5" H 45 gal.

Landscape Series



WR-34R DM BLACK, RC-34R DM CANS RBL (Shown with optional B-1022 brackets)

The Landscape Series of perforated outdoor receptacles includes two dome top units for trash or recycling. With laser cut graphics instead of body decals, the TRASH or RECYCLE units also feature retainer bands to hold liner bags in place and drainage holes to help extend the product life in harsh conditions. Pre drilled mounting holes along the back and an included in-ground mounting kit make installation easy. *Ex-Cell recommends that these units be post mounted using the B-1022 bracket (not included) or in-ground using the kit provided to ensure a long service life and limit scratches to the finish.

Description
Outdoor Perforated Receptacle with three 5" circle openings
Outdoor Perforated Receptacle with three large openings





RC-34R DM CANS RBL



WR-2441 T BLK

RC-2441 CANS RBL

The Landscape Series 40 gal. perforated outdoor receptacles are available for trash or recycling and feature color coordinated, rigid plastic liners. White vinyl graphics denote waste stream and feet on the bottoms of the units keep them slightly elevated to assist in drainage. Units include an in-ground mounting kit.

Please visit **www.ex-cell.com** to view additional outdoor receptacles in our Landscape Series.

Available in 10, 20 and 34 gal. capacities, without laser graphics, all units include retainer bands for liner bags, pre-drilled mounting holes and are available in black, coffee or hunter green gloss finishes.

Root Item Number	Description	
RC-2441 CANS RBL	Outdoor Perforated Receptacle with three 5" circle openings	
WR-2441 T BLK	Outdoor Perforated Receptacle with two openings	
Dimensions: 24" dia 38" H 70 lbs 40 gal.		



Root Item Number	Description	Finishes	
WR-10R	Outdoor Perforated Receptacle 10 gal.		
WR-10R CVR	Outdoor Perforated Receptacle with Lid		
WR-22R	Outdoor Perforated Receptacle 20 gal.	BLK COFFEE	
WR-34R	Outdoor Perforated Receptacle 34 gal.	HGR	
WR690	Outdoor Perforated Receptacle 10 gal. with drop bottom		





Parks & Recreation Economy Series



WR-55 TND PL GR

The Parks & Recreation Economy Series is a 55 gal. drum with several plastic lid options available. Lids fit drums up to 24" diameter. The WR units feature a black gloss body and granite plastic domes. We also have several blue recycling plastic lids available. The lids are secured to the drums via straps.

Lid Description
CANS - features lid with circle openings
TDM - features lid with PUSH door
TND - features pass through lid
TDM - features lid with PUSH door
TND - features pass through lid

Dimensions: 23" dia x 44" H 38 lbs





RC-55 LID TDM RBL PL



RC-55 LID TND RBL PL



RC-55 CANS LID RBL



WR-55 LID TDM GR PL



WR-55 LID TND GR PL

SRS Collection



SRS-1

SRS-1 HCPR

The Smokers Oasis Cigarette Receptacle is one of the best selling receptacles in the world. A market leader for decades, this unit has serviced thousands of facilities. It features a 4.5 gal. galvanized liner. The unit is constructed of all steel, which makes the Smokers Oasis fire safe. It will not burn or melt, unlike plastic models. The unit requires no sand or water. A Stainless Steel clasp enclosure secures top to base.

A padlock, cable and in-ground anchor are sold separately (SRS-LCK KIT).

Root Item Number	Description	Finishes
SRS-1	Cigarette Receptacle	BLK HCCL HCPR HGR SND

ROL





Padlock & cable location

SRS-LCK

Cigarette Receptacles



63 BLX

63 BLX (Top), 63-BG BLX (Bottom), 501 CPDR-FLIP (Right)

The 63 BLX and 63-BG BLX are large capacity tabletop ashtrays. Self-closing, removable flip tops make these a favorite in the long term healthcare industry. Available with optional bridge (BG).

The 501 CPDR-FLIP is a floor standing large capacity ashtray. Another long term healthcare favorite with a retro vibe.

Item Number	Description		Item Number	Description
63 BLX	Tabletop steel black texture ashtray			Pedestel amelying urp steel, abrome powder finish
63-BG BLX	Tabletop steel black texture ashtray with bridge	501 CPDR-FLIP		Pedestal smoking urn, steel, chrome powder finish
Dimensions: 8" dia x 4" H 3 lbs			Dimensions: 10" dia x 22" H 7 lbs	



Storage



707-36AC (Top), 703 SA (Bottom)

Durable plated double hooks on these wall mounted racks come with steel ball tips to prevent damage to garments. Each rack includes mounting hardware, choose from 18" or 36" widths.

A 12 pack of individual hooks (701 CHR) is available.

These units feature light-weight, corrosion resistant aluminum, 1" tubular construction with a top shelf. Each rack includes mounting hardware. An optional wall hook strip is available for additional storage (AC). The 707 is available in 36", 48", 60" or 72" lengths. Center bracket included with 60" & 72" units.

Root Item Number	Dimensions			
700 SA	36" L x 3.75" W x 4" H 5 lbs			
703 SA	18" L x 3.75" W x 4" H 3 lbs			
701 CHR. Steel Garment Hooks, 12 per carton 6 lbs				

Root Item Number	Length	Dimensions	Hook Code	
707	36	36" L x 15" W x 11.75" H	A (without Garment Hooks)	
	48	48" L x 15" W x 11.75" H		
	60	60" L x 15" W x 11.75" H	AC (With	
	72	72" L x 15" W x 11.75" H	Garment Hooks)	

73%

700 SA

Traveler's Series Bellman's Cart



780SS GRY/PNU

780BB RED/PNU

780EC

The 780 Traveler's Series Complete Bellman's Carts have a frame constructed of sturdy 18 gauge, tubular steel. The hanger bar is Stainless Steel and the unit has a 1200 lb. carrying capacity. The cart rides on 8" pneumatic grey casters or 8" polyurethane grey casters, dependant on model.

The 780 EC Traveler's Series Economy Bellman's Carts also feature an 18 gauge, tubular steel frame and have a 1200 lb. carrying capacity. The cart rides on 5" poly grey casters. The unit comes with grey cart with a black bumper – no other options are available for the economy series.

Root Item Number	Description	Deck Colors
780BB	Brasstone 18 Gauge Tubular Steel Frame Black Bumper 8" Pneumatic Grey Casters	BLK/PNU GRY/PNU RED/PNU
780CHR	Chrome 18 Gauge Tubular Steel Frame Black Bumper 8" Polyurethane Grey Casters	BLK/PLY GRY/PLY RED/PLY
780EC	Chrome 18 Gauge Tubular Steel Frame Black Bumper 5" Polyurethane Grey Casters	GRY
780SS	Stainless 18 Gauge Tubular Steel Frame Grey Bumper 8" Pneumatic Grey Casters	BLK/PNU GRY/PNU RED/PNU

Dimensions: 43" L x 23" W x 71" H 85 lbs Dimensions: 43" L x 23" W x 68" H 66 lbs (780EC)



Storage





790-48 CHR

790-60 CHR

Chrome plated garment racks are constructed of sturdy, 18 gauge tubular steel.

Available in: 36", 48" or 60" widths, use just one or both sides for garment storage.

Boot racks and casters are available accessories sold separately.

Root Item Number	Rack Lengths & Dimensions
790-xx CHR	36 (36" L x 20" W x 65" H Ship Wt. 33 lbs) 48 (48" L x 20" W x 65" H Ship Wt. 35 lbs) 60 (60" L x 20" W x 65" H Ship Wt. 37 lbs)




Optional Boot Rack & Casters



790-48R BLK (48" L)

Mop & Broom Holder & Dustpans



333-6 WHT2 shown with 306 STAINLESS

333-4 SS

The 333-6 WHT2 Clincher Mop and Broom Holder is constructed of heavy duty steel and finished in white gloss. A 4" deep shelf and 5 hooks provide additional storage while 6 heavy duty spring activated rubber cams hold mops and brooms. Hardware included for mounting.

The 333 Series Channel Mop & Broom Holders are constructed of heavy duty steel. Heavy duty spring activated rubber cams effectively store mops & brooms. Hardware included for mounting.

The 304 Dustpan features a tubular handle with ergonomic grip and self-closing lid.

The 306 STAINLESS dustpans feature a mirror finish with a self closing lid.

Root Item Number	Description	Finish	Root Item Number	Dimensions	
333-4 4 spring activated C	A opring activated Comp	SS	304 BH	12"L x 10" W x 32.5" H	
	4 spring activated Carris	WHT	304 BLACK	Case of 6 Ship Wt. 25 lbs	
333-6 WHT2	6 spring activated Cams	WHT	306 STAINLESS	12" L x 10" W x 31 H 5 lbs	

Dimensions: 333-4: 24" L x 3" W x 4" H 3 lbs Dimensions: 333-6: 34" L x 5.5" W x 7.5" H 8 lbs





CUSTOMIZATION

- Ex-Cell Kaiser is able to offer an unparalleled level of customization on nearly all of our products.
- Custom colors choose from our available color library or use your own RAL or PMS colors
- Custom graphics
- Custom logos & branding
- Custom laser graphics
- Small batch quantities
- Little to no effect on standard lead times in most instances

Contact us today to see how we can help customize the look of your receptacles.









Catalog Legend

Recycled Material Contents



Steel products





Stainless steel products



Aluminum products



All receptacles are made of fire safe steel.

All products are ADA compliant.


Indicates items with security features.

Indicates item ships on a pallet, via truck.



Indicates items with liners. All of our LLDPE plastic liner's base resin meets UL94 Flammability Standard. Liners 8 gal. or more feature lift handles and bag retention holes.

Standard Finishes



Not all finishes are suitable for outdoor applications, please double-check with Ex-Cell before commiting to any finish not currently offered as a standard for outdoor products.

Additional charges may apply.*